Overture-4000

Exit Terminal



The Overture-4000 Series Exit Terminal utilizes innovative technology and a linear barcode for expedited exit from parking facilities. The Overture-4000 Series offers intuitive user guidance through a dynamic color display. The Exit Terminal processes thermal linear barcode tickets from the Overture-2000 Series Entry Terminal and Overture-7000 Series Pay-on-Foot Station, and Overture-5000 Series Fee Computer when set up as a central pay. Payment options include credit card with options for touchless payment and barcode validation tickets. An optional integrated proximity reader can be added for egress of monthly parkers.

Features

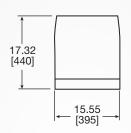
- · Rapid exit delivers increased throughput
- Linear barcode system
- 5.7" color display-sunlight readable
- · Illuminated components for ease of use
- · TCP/IP network connectivity
- Uses common hardware components for fewer inventoried parts and reduced service training
- Field programmable operation utilizing PC remote control
- Aluminum construction
- · Powder coat finish
- · Thermal receipt printer
- · License plate recognition optional
- Integrated proximity optional
- Integrated intercom, multiple vendor kits optional
- · Integrated IP camera optional
- · EMV capability optional
- Contactless reader
- Apple Pay and Google Wallet optional

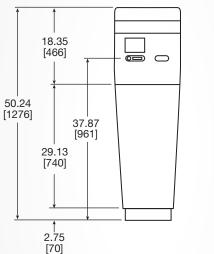


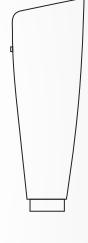
Overture-4000

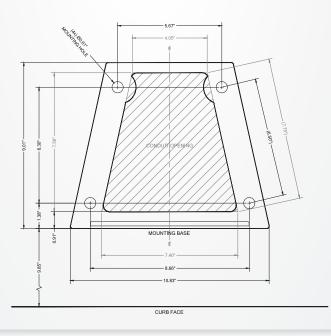
Exit Terminal

Ser









SPECIFICATIONS

COMPLIANCE

RoHS Compliant

Overture-4000 Series lane equipment does not store credit card data

Meets ADA (Americans with Disabilities Act) and ANSI (American National Standards Institute) requirements

ELECTRICAL

Power Source: 120 VAC, 60 Hz
Utilization: 10 amp maximum (120V)

MECHANICAL

Thermal printer

TIME CONTROL

Real-time clock synchronization with host computer

ENVIRONMENT

Temperature: -13°F ~ 104°F (-25°C ~ 40°C)
Automatic thermostat-controlled heater included

Humidity: 10% ~ 90% (non-condensing)

HOUSING

Heavy-duty, aluminum construction, weather gasketing, lockable door

Dimensions: 50.2" H x 15.5" W x 17.3" D (127.6 cm x 39.5 cm x 44 cm)

Ticket Throat: 38.25" (104 cm)

Weight: 110.2 lbs. (50 kg)

Finish (Standard): Powder coat finish. Hood and door: RAL#9005 black.

Cabinet: RAL#7022 gray; custom color available

OPTIONS

Proximity access card models optional

TCP/IP security camera optional

LPR optional

INTERCOM

Integrated VoIP intercom optional